

casita capiro camino

caravan range 2017







welcome

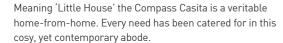
...to the all-new Compass 2017 Season touring caravan range











This all-new range includes the most-wanted layouts, including island and transverse island options – plus the arrival of two exclusive new layouts to the UK caravan market – both of which are 8ft wide – offering caravanners a completely unique touring alternative.

Whether you opt for the new 8ft-wide super-tourers or standard-width Casita, every model comes with innovative features, cool styling and assured quality.

Choose from 4 standard-width and 2 8ft-wide Compass Casita models...



The all-new Capiro from Compass offers seriously good specification and style in a lightweight, easy-to-tow single-axle package.

With all this specification, including Alde and AL-KO ATC, you might be surprised that every model weighs less than 1500Kgs MTPLM and so can be towed effortlessly by the average family car.

Choose from 4 refined Compass Capiro models...

camino


The flagship range in the all-new Compass portfolio is Camino and what a range it is! From the Azure Blue exterior to the opulent 'Anastasia' interior, the Camino offers unashamed luxury.

With class-leading specification, craftsman-built cabinetry and beautiful styling, the Compass Camino is a solid investment which will deliver years of deluxe touring!


Choose from 2 single-axle and 2 twin-axle Compass Camino models...































casita



The all-new Compass Casita range is fresh, exciting and delivers unbeatable value-for money.

Meaning 'Little House', the Casita truly is a home-from-home, with every luxury included whilst maintaining its lightweight advantage.

The Compass Casita features innovative and practical specification, style and unrivalled craftsmanship – all at an affordable price.





casita

key features & design options



Let the light in with our panoramic Sky-Scape sunroof



sland beds retract to give 40cm extra floorspace





- Retractable bed to 554 and 550, creating a comfortable daybed and 400mm additional floorspace during the day
- Whale 4.3kW Dual-fuel space-saving heating fast, powerful and efficient, runs on gas and/or electric with quiet night-time setting – and ducted heating throughout including bathrooms
- Black gloss enamelled Aspire Mk2 oven, grill and dual fuel hob with spark ignition and 800W electric hotplate, three gas burners with smoked glass lid
- Dometic fridge freezer in Anthracite finish with large storage capacity 110L (155L large fridge freezer - 840 & 866)
- 800W Stainless Steel microwave, fully ventilated, with microwave isolation switch
- Teleco Teleplus X2/39U Directional Aerial
- CD Radio tuner with MP3 connectivity. USB input with charging facility and speakers
- AL-KO galvanised steel chassis with AL-KO AKS 3004 stabiliser and ATC Trailer Control System. The AL-KO system comes with shock absorbers and

- receiver for optional AL-KO wheel locks, plus AL-KO Euro over-run device with 2-way assisted handbrake
- Whale iVan® Touch-Screen intuitive control panel – easy to use and pre-programme, with 'at-aglance' status reports
- GRP underskin to caravan floor providing a water resistant barrier
- Revolutionary 'Strong-Lite' high-strength aluminium one-piece sides. Up to 40% stronger and 30% lighter
- Fully bonded roof for additional strength
- Spare wheel and underslung carrier
- 100% LED interior lighting, saving up to 80% battery consumption
- Fully protected mains electric system with up to seven 230V sockets - more than any other caravan manufacturer
- Stunning panoramic Sky-Scape sunroof giving a flood of natural light into the front dinette, with internal LED ambient lighting and pleated night blind

- Stylish exterior design with stonechip-resistant front panel with three opening double glazed windows
- Large gas locker door with dual gas struts and large universal gas bottle storage
- Exclusive 'Tardis' Sports alloy wheels
- 'Salinas Ash' craftsman-built cabinetry with handcrafted dove-tailed drawers, 'Quiet-Close' overhead lockers with positive locking and removable shelves, contrasting 'Kiefer Brushed' flush-fit kitchen units with Chrome inset detail
- Contemporary interior design and luxurious 'Sakura' upholstery in Aquaclean® with OZIO Hi-Performance, lightweight construction, with 4x co-ordinating scatter and 2x bolster cushions as standard
- Whale Expanse dual-fuel underslung 8L water heater
- Highflow submersible pump with Whale IC intelligent controller and inline filter – turns the pump off when the water runs out
- 'Boutique' washbowl basin with click-clack plug. swan-neck mixer tap and separate soap dish



Change the look and feel of your Compass Casita with a choice of interior furnishings.

The **Sakura** upholstery is standard with Compass Casita, Echo and Anastasia are optional.

Please refer to our website for additional options for this range www.elddis.co.uk











casita

specification & layouts

Comfort

- Retractable bed to 554 and 550, creating a comfortable daybed and 400mm additional floorspace during the day
- Whale 4.3kW Dual-fuel space-saving heating
- Grade III Thermal Insulation for guaranteed all weather comfort Wide-opening spring-assisted beech slat bases on all
- bunks and beds for easy access
- ventilation position, blinds and flyscreens to all windows Fixed beds come with OZIO Coolsoft luxury mattress(es) for optimum comfort
- Easy-lift gas struts for improved-access storage (fixed beds)
- Rooflight with pleated blind and separate flyscreen
- Seat backrest ventilation boards

microwave isolation switch

- Black gloss enamelled Aspire Mk2 oven, grill and dua fuel hob with spark ignition and 800W electric hotplate three gas burners with smoked glass lid
- Dometic fridge freezer in Anthracite finish with large storage capacity 110L (155L large fridge freezer - 840 & 866)
- 800W Stainless Steel microwave, fully ventilated, with
- Well-lit kitchen work area with energy-saving LED downlights
- 400x400 MPK VisionStar M Pro rooflight with flyscreen
- Round, black gloss enamelled sink with inset laminated sink cover and removable drainer with dedicated storage
- Polished chrome fittings and taps
- Modern Stainless Steel-effect kitchen splashback
- Worktop extension (selected models) Dedicated cutlery tray

Entertain

- Teleco Teleplus X2/39U Directional Aerial
- CD Radio tuner with mp3 connectivity. USB input with charging facility and speakers
- Speakers inset to front lockers for optimal audio experience • Craftsman-built removable chest of drawers with dovetailed joints, plus extending table, free standing table and

 • Carbon Monoxide (CO) alarm dedicated storage
- Stylish shaped double-glazed opening windows with night

 TV points with dedicated locations for comfortable viewing (230V, 12V and aerial connection)

- AL-KO galvanised steel chassis with AL-KO AKS 3004 stabiliser and ATC Trailer Control System. The AL-KO system comes with shock absorbers and receiver for optional AL-KO wheel locks, plus AL-KO Euro over-run device with 2-way assisted handbrake
- Whale iVan® Touch-Screen intuitive control panel easy to use and pre-programme, with 'at-a-glance' status reports
- Reinforced step on hitch cover making windows easier
- Spare wheel and underslung carrier
- 100% LED interior lighting, saving up to 80% battery consumption
- Exclusive 'Easy Glide' bed technology for easy • Fully protected mains electric system with up to seven
- 230V sockets more than any other caravan manufacturer
- Easy-access drop-down seat bases for bulky item storage
- Soft-close wardrobes with up to three hanging rails
- 'No-Screws' Fully-bonded SoLiD awning rails
- Shock absorbers

Safety & Security

- All models comply with British and European safety
- Concealed security data chip within caravan construction

- Isolation taps for gas appliances

- Revolutionary 'Strong-Lite' high-strength aluminium one-piece sides. Up to 40% stronger and 30% lighter
- - Polished chrome grab handles
 - 'Salinas Ash' craftsman built cabinetry with handcrafted dove-tailed drawers, 'Quiet-Close' overhead lockers with positive locking and removable shelves, contrasting 'Kiefer Brushed' flush-fit kitchen units with Chrome
- Contemporary interior design and luxurious 'Sakura' Full depth front lockers for additional storage space upholstery in Aquaclean® with all-new OZIO Hi-
- ordinating scatter and 2x bolster cushions as standard Exterior access battery box with mains electric inlet
- (battery not included) with exterior satellite point

- CRiS security system
- High security external door locks with single key operation
 Highflow submersible pump with Whale IC intelligent
- 'Boutique' washbowl basin with click-clack plug, swanstandards as independently verified by NCC neck mixer tap and separate soap dish
- Smoke alarm
- Compartment for 2 gas bottles, with fitted gas regulator

- Sky-Scape panoramic sunroof Stylish exterior design with stonechip-resistant front
 - Large gas locker door with dual gas struts and large universal gas bottle storage
 - Exclusive 'Tardis' Sports alloy wheels
- Exterior 2-part door with moulded interior liner, window,

 - Performance, lightweight construction, with 4x co-
- 'Cashmere' worktops with 'Salinas Ash' edge, with 'Cashmere' bathroom unit tops
- Removable luxury deep-pile 'Mouse Grey' loose fit carpet

- Whale Expanse dual-fuel underslung 8L water heater
- controller and inline filter
- Vanity areas with LED downlighting, dedicated sockets for hairdryer and appliances (selected models)
- Thetford electric flush toilet
- Domestic style bathroom cabinet
- 400x400 MPK VisionStar M Pro rooflight in bathroom
- and much more...
- blind, flyscreen and 12.5L wastebin
- Curved ABS rear panel with streamlined integrated rear light cluster and LED high level brake light

- Fully lined shower cubicles with domestic style shower screen
- Polished chrome fittings, mixer taps and separate shower taps
- with flyscreen and blind
- panel with three opening double glazed windows
- ➤ See online for full specification LED Awning light above the door

Both new 8ft wide Casita layouts come with a unique, superspacious wraparound side-dinette, with dropdown pedestal table converting to a large, second double bed.

The extra width allows for an astoundingly spacious bathroom, equipped for all the family

To the exterior, the 8ft wide Casita benefits from a uniquely-styled wide front panel and locker, with streamlined styling, inset decals and grab handles.



new 8ft Casita features & layouts

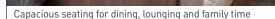
Drop table and extend sides to make 2nd double bed



- perfect for gaming, movies and tea parties!













Casita 840 layout features rear 'French' bed and incomparable lounging space, providing an all-new option for couples and families





Casita 866 layout features family-friendly children's zone to rear, complete with bunk 'Pods' and dedicated café-lounge / play area









Casita 550 Single Axle | 4 berth





Casita 574 Single Axle | 4 berth



Casita 554
Single Axle | 4 berth



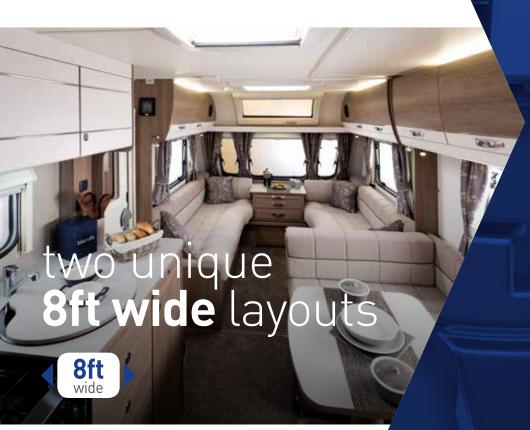
Casita 586
Single Axle | 6 berth

► For prices, options and technical specifications go to www.elddis.co.uk









360° virtual tours available online



Model shown: **554**



Model shown: 530



lodal shown: 530



odel shown: **550**







The all-new Compass Capiro range from Compass is stylish and sophisticated, with infinite appeal.

This luxurious yet lightweight range of touring caravans boasts Alde's central heating system and seriously good specification – yet every model weighs less than 1500kgs MTPLM!

Despite its light weight, the Capiro boasts an abundance of features as standard, quality craftsman-built cabinetry, and stylish detail inside and out. You can have it all... and at a surprisingly affordable price!





For the latest news, reviews and competitions visit the hub at **www.elddis.co.uk**

capiro

key features & design options



Sky-Scape panoramic window and large Heki Lux Stargazer rooflight



Salinas Ash' with contrast kitchen units



LED back-lit headboard, plus retractable island beds, creating 40cm extra floorspace





Capiro bathrooms feature Alde 24hr central heating, Ecocamel shower, heated towel rail and ample storage

- Alde 24-hr multi-programmable central and water heating system. Runs on gas, electric (up to 3.15kW) or both with new easy-to-use LCD touchscreen control with night-time display setting
- Retractable bed to 554 and 550, creating a comfortable daybed and 400mm additional floorspace during the day
- 1400x440 Large Heki Lux Stargazer rooflight incorporating pleated blind and flyscreen, with stylish surround and integrated downlights
- Black gloss enamelled Aspire Mk2 oven, grill and dual fuel hob with spark ignition and 800W electric hotplate, three gas burners with smoked glass lid, additional oven shelf and interior light
- Designer 'Hondo' beige granite effect kitchen sink and drainer with chopping board
- External gas barbecue point
- Teleco Teleplus X2/39U Directional Aerial
- External satellite point, 12V outlet with solar panel connectivity, aerial point and 230V external socket

- CD Radio tuner with mp3 connectivity, USB input with charging facility and speakers
- Illuminated cocktail cabinet with wine bottle and glass holders
- AL-KO galvanised steel chassis with AL-KO AKS 3004 stabiliser and ATC Trailer Control System. The AL-KO system comes with shock absorbers and receiver for optional AL-KO wheel locks, plus AL-KO Euro over-run device with 2-way assisted handbrake
- LCD display control panel, monitors battery levels
- Fully protected mains electric system with up to eight 230V sockets more than any other caravan manufacturer
- Exterior access locker door with 230V socket
- Alarm system with PIR (Passive Infra Red) and leg sensor
- Stunning panoramic Sky-Scape sunroof giving a flood of natural light into the front dinette, with internal LED ambient lighting and pleated night blind

- New-style large gas locker door with dual gas struts and large universal gas bottle storage
- Curved ABS rear panel with streamlined integrated rear light cluster and LED high level brake lights
- 'Salinas Ash' craftsman-built cabinetry with handcrafted dove-tailed drawers, 'Quiet-Close' overhead lockers with positive locking and removable shelves, contrasting 'Kiefer Brushed' flush-fit kitchen units with Chrome inset detail
- Sumptuous 'Echo' upholstery in Aquaclean® with OZIO Hi-Performance, lightweight construction, with 4x co-ordinating scatter and 4x bolster cushions as standard
- Ecocamel Orbit water-saving Halo shower head with built-in Aircore Technology
- Boutique' washbowl basin with click-clack plug, swan-neck mixer tap and separate soap dish
- Back-lit bathroom vanity mirror



Change the look and feel of your Compass Capiro with a choice of interior furnishings.

The **Echo** upholstery is standard with Compass Capiro, **Sakura** and **Anastasia** are optional.

Please refer to our website for additional options for this range www.elddis.co.uk







capiro

specification & layouts

Comfort

- Grade III Thermal Insulation for guaranteed all weather comfort
- Alde 24-hr multi-programmable central and water heating system
- Retractable bed to 554 and 550, creating a comfortable daybed and 400mm additional floorspace during the day
- Wide-opening spring-assisted beech slat bases on all bunks and beds for easy access
- Stylish shaped double-glazed opening windows with night ventilation position, pleated blinds and flyscreens to all windows
- OZIO Coolsoft luxury mattress(es) for optimum comfort
- Easy-lift gas struts for improved-access storage (fixed beds)
- 1400x440 Large Heki Lux Stargazer rooflight incorporating pleated blind and flyscreen, with stylish surround and integrated downlights

Cook

- Black gloss enamelled Aspire Mk2 oven, grill and dual fuel hob with spark ignition and 800W electric hotplate, three gas burners with smoked glass lid, additional oven shelf and interior light
- Designer 'Hondo' beige granite effect kitchen sink and drainer with chopping board
- 110L Dometic fridge in Anthracite finish with large storage capacity and removable freezer compartment
- 800W Stainless Steel microwave, fully ventilated, with microwave isolation switch
- Dedicated cutlery tray
- External gas barbecue point
- Well-lit kitchen work area with energy-saving LED downlights
- 400x400 MPK VisionStar M Pro rooflight with flyscreen and blind
- Polished chrome fittings and taps
- Modern Stainless Steel-effect kitchen splashback
- Worktop extension (selected models)

Entertain

- Teleco Teleplus X2/39U Directional Aerial
- External satellite point, 12V outlet with solar panel connectivity, aerial point and 230V external socket
- CD Radio tuner with MP3 connectivity, USB input with charging facility and speakers
- Illuminated cocktail cabinet with wine bottle and alass holders
- Craftsman-built removable chest of drawers with dovetailed joints, plus extending table, free standing table and dedicated storage
- TV points with dedicated locations for comfortable viewing (230V, 12V, satellite and aerial connection)
- Speakers inset to front lockers for optimal audio experience

Practical

- AL-KO galvanised steel chassis with AL-KO AKS 3004 stabiliser and ATC Trailer Control System, The AL-KO system comes with shock absorbers and receiver for optional AL-KO wheel locks, plus AL-KO Euro over-run device with 2-way assisted handbrake
- · Reinforced step on hitch cover making windows easier
- New LCD display control panel, monitors battery levels
- Exclusive 'Easy Glide' bed technology for easy bed conversion
- 100% LED interior lighting, saving up to 80% battery consumption
- USB charging point x2
- Fully protected mains electric system with up to eight 230V sockets
- Spare wheel and underslung carrier
- Exterior access locker door with 230V socket
- Easy-access drop-down seat bases for bulky item storage Soft-close wardrobes with up to three hanging rails
- 12V Control panel with digital battery status meter, 12V master and pump switch

- Exterior access battery box with mains electric inlet (battery not included) with exterior satellite point
- Revolutionary 'Strong-Lite' high-strength aluminium one-piece sides. Up to 40% stronger and 30% lighter • 'No-Screws' Fully-bonded SoLiD awning rails

Safety & Security

- Alarm system with PIR (Passive Infra Red) and leg sensor CRiS security system
- High security external door locks with single key operation
- All models comply with British and European safety standards as independently verified by NCC
- Concealed security data chip within caravan construction
- Carbon Monoxide (CO) alarm
- Smoke alarm
- Compartment for 2 gas bottles, with fitted gas regulator
- Isolation taps for gas appliances

Style

- Sky-Scape panoramic sunroof
- New-style large gas locker door with dual gas struts and large universal gas bottle storage
- Curved ABS rear panel with streamlined integrated rear light cluster and LED high level brake light
- Stylish exterior design with stonechip resistant front panel, and chrome effect grab handles
- Exclusive 'Tardis' Sports alloy wheels
- 'Salinas Ash' craftsman-built cabinetry with handcrafted dove-tailed drawers, 'Quiet-Close' overhead lockers with positive locking and removable shelves, contrasting 'Kiefer Brushed' flush-fit kitchen units with Chrome inset detail
- Sumptuous 'Echo' upholstery in Aquaclean® with OZIO Hi-Performance, lightweight construction, with 4x coordinating scatter and 4x bolster cushions as standard
- Back-lit headboard
- Luxurious 'Cashmere' deep worktops with 'Salinas Ash' edge, with 'Cashmere' bathroom unit tops
- Removable luxury deep-pile 'Mouse Grey' loose fit carpet

Wash

- Highflow submersible pump with intelligent controller and inline filter
- Ecocamel Orbit water-saving Halo shower head with built-in Aircore Technology
- 'Boutique' washbowl basin with click-clack plug, swanneck mixer tap and separate soap dish
- Back-lit bathroom vanity mirror
- Vanity areas with LED downlighting, dedicated sockets for hairdryer and appliances (selected models)
- Thetford electric flush toilet
- Fully lined shower cubicles with domestic style shower screen
- Heated towel rail in all bathrooms with additional heating convector
- 400x400 MPK VisionStar M Pro rooflight in bathroom with flyscreen and blind

and much more...

➤ See online for full specification





all models less than 1500kgs MTPLM





Capiro 530 Single Axle | 3 berth

Optional 4th berth lift-up bunk



Capiro 550 Single Axle | 4 berth



Capiro 554 Single Axle | 4 berth

▶ For prices, options and technical specifications go to www.elddis.co.uk





For the latest news, reviews and competitions visit the hub at www.elddis.co.uk





Model shown: 660







Model shown: 554





For the latest news, reviews and competitions visit the hub at **www.elddis.co.uk**



camino



The all-new Compass Camino is a thrilling new range, with head-turning looks and exciting specification.

From the slick, sporty exterior to the opulent interior – no other caravan looks or feels like the Compass Camino.

The Camino boasts innovation in every detail and offers unique and high level specification as standard, with space and practicality in abundance.

The Camino's class-leading, craftsman-built cabinetry exudes grandeur, whilst maintaining its competitive lightweight edge.

This is the first and only choice for all serious caravanners!

camino

key features & design options



Contemporary 'Salinas Ash' craftsman-built cabinetry with contrast flush-fit kitchen units





Stargazer rooflight

LED back-lit headboard, plus retractable island bed, creating 40cm extra floorspace



 Retractable bed (550, 554 and 660) creating a comfortable daybed and 400mm additional floorspace during the day

- Alde 24-hr multi-programmable central and water heating system. Runs on gas, electric (up to 3.15kW) or both with new easy-to-use LCD touchscreen control with night-time display setting
- Aero Privacy flush-fit double-glazed side windows with night ventilation position, pleated blinds and flyscreens
- Fixed beds come with OZIO Coolsoft luxury mattress(es) for optimum comfort
- 1400x440 Large Heki Lux Stargazer rooflight incorporating pleated blind and flyscreen, with stylish surround and integrated downlights
- Multi-speed omnivent (extracts and blows air)
- Large Dometic fridge freezer in Anthracite finish (155L Twin-Axle models and 110L Single-Axle models)
- Black gloss enamelled Aspire Mk2 oven, grill and dual fuel hob with spark ignition and 800W

- electric hotplate, three gas burners with smoked glass lid, additional oven shelf and interior light
- AL-KO chassis with AKS 3004 stabiliser, Euro over-run device and ATC Trailer Control System. The AL-KO system comes with shock absorbers and 'Big Feet' heavy duty corner steadies as standard, plus 2-way assisted handbrake
- Revolutionary 'Strong-Lite' high-strength aluminium one-piece sides in 'Azure Blue'
- Alde Load Monitor
- New LCD display control panel, monitors battery and water levels
- Wastemaster as standard
- 40ltr Onboard water tank giving 80ltr of continuous water supply (using water source auto changeover)
- AL-KO Diamond Standard Secure wheel lock (single axle models include one wheel lock, twin axle models include two wheel locks and an AL-KO side mounted jack)

- TRACKER® Thatcham Cat 7 approved tracker (includes first 12 months subscription)
- Sky-Scape panoramic sunroof
- Large Silver gas locker door with dual gas struts and large universal gas bottle storage
- Exclusive 'Tardis' sports alloy wheels with White wheel spats
- 'Salinas Ash' craftsman-built cabinetry with handcrafted dove-tailed drawers, 'Quiet-Close' overhead lockers with positive locking and removable shelves, contrasting 'Kiefer Brushed' flush-fit kitchen units with Chrome inset detail
- Sumptuous 'Anastasia' upholstery in Aquaclean® with OZIO Hi-Performance, lightweight construction, with 4x co-ordinating scatter and 4x bolster cushions as standard
- Fully lined domestic style shower cubicles with LED lighting
- Exclusive Ecocamel Orbit water-saving Halo shower head with built-in Aircore Technology
- Back-lit bathroom vanity mirror



Change the look and feel of your Compass Camino with a choice of interior furnishings.

The **Anastasia** upholstery is standard with Compass Camino, **Sakura** and **Echo** are optional.

Please refer to our website for additional options for this range **www.elddis.co.uk**











camino

specification & layouts

Comfort

- Grade III Thermal Insulation for guaranteed all weather comfort
- Retractable bed (550, 554 and 660)
- Alde 24-hr multi-programmable central and water heating system
- Aero Privacy flush-fit double-glazed side windows with night ventilation position, pleated blinds and flyscreens
- Fixed beds come with OZIO Coolsoft luxury mattress[es]
- Bed frame with easy-lift gas struts for improved-access storage (fixed beds)
- 1400x440 Large Heki Lux Stargazer rooflight incorporating pleated blind and flyscreen, with stylish surround and integrated downlights
- Wide-opening spring-assisted beech slat bases on all bunks and beds for easy access
- Seat bases with front access and space for bulky items

Cook

- Multi-speed omnivent (extracts and blows air)
- Large Dometic fridge freezer in Anthracite finish (155L Twin-Axle models and 110L Single-Axle models)
- Designer 'Hondo' beige granite effect kitchen sink and drainer with chopping board
- Black gloss enamelled Aspire Mk2 oven, grill and dual fuel hob with spark ignition and 800W electric hotplate, three gas burners with smoked glass lid, additional oven shelf and interior light
- 800W Stainless Steel microwave, fully ventilated, with microwave isolation switch (selected models are fitted at a easy to access height)
- External gas barbecue point
- Modern Stainless Steel-effect kitchen splashback

Entertain

- Teleco Teleplus X2/39U Directional Aerial
- External satellite point, 12V outlet with solar panel connectivity, aerial point and 230V external socket
- CD Radio tuner with MP3 connectivity, USB input with charging facility and speakers
- Illuminated cocktail cabinet with wine bottle and glass holders
- Craftsman-built removable chest of drawers with dove-tailed joints, plus extending table
- TV points with dedicated locations for comfortable viewing (230V, 12V, satellite and aerial connection)
- Free standing dining table with dedicated storage location
- Dedicated area for Freeview/Satellite connection (box not included)
- Speakers inset to front lockers for optimal audio experience

Practical

- AL-KO chassis with AKS 3004 stabiliser, Euro over-run device and ATC Trailer Control System. The AL-KO system comes with shock absorbers and 'Big Feet' heavy duty corner steadies as standard, plus 2-way assisted handbrake
- USB charging point x2
- Revolutionary 'Strong-Lite' high-strength aluminium one-piece sides in 'Azure Blue'
- Alde Load Monitor
- New LCD display control panel, monitors battery and water levels
- Wastemaster as standard
- 'No-Screws' Fully-bonded SoLiD awning rails
- 40ltr Onboard water tank giving 80ltr of continuous water supply (using water source auto changeover)
- Reinforced step on hitch cover making windows easier to clean
- 100% LED interior lighting, saving up to 80% battery consumption

- Exclusive 'Easy Glide' bed technology for easy bed conversion
- Vanity areas with LED downlighting, dedicated sockets for hairdryer and appliances (selected models)
- Spare wheel and underslung carrier
- Exterior access battery box with mains electric inlet (battery not included) with exterior satellite point
- Soft-close wardrobes with up to three hanging rails
- Shock absorbers

Safety & Security

- AL-KO Diamond Standard Secure wheel lock (single axle models include one wheel lock, twin axle models include two wheel locks and an AL-KO side mounted jack)
- TRACKER® Thatcham Cat 7 approved tracker (includes first 12 months subscription)
- Alarm system with PIR (Passive Infra Red) and leg sensor
- CRiS security system
- High security external door locks with single key operation
 All models comply with British and European safety
- standards as independently verified by NCC

 Concealed security data chip within caravan construction
- Carbon Monoxide (CO) alarm
- Smoke alarm
- Illuminated compartment for 2 gas bottles, with fitted Gas auto-changeover valve and regulator
- Isolation taps for gas appliances

Style

- Sky-Scape panoramic sunroof
- Stylish, streamlined exterior design with stonechip resistant front panel, and chrome effect grab handles and inset decals
- Large Silver gas locker door with dual gas struts and large universal gas bottle storage

- Exclusive 'Tardis' sports alloy wheels with White wheel spats
- LED large awning light with drip deflector above door, plus additional offside services light
- Larger 2-part entrance door, with window blind, flyscreen and 12.5L waste bin
- Curved ABS rear panel with streamlined integrated rear light cluster and LED high level brake light
- 'Salinas Ash' craftsman-built cabinetry with handcrafted dove-tailed drawers, 'Quiet-Close' overhead lockers with positive locking and removable shelves, contrasting 'Kiefer Brushed' flush-fit kitchen units with Chrome inset detail
- Back-lit suede-effect headboard in Aquaclean®
- Concealed lighting under worktops
- Sumptuous 'Anastasia' upholstery in Aquaclean® with OZIO Hi-Performance, lightweight construction, with 4x co-ordinating scatter and 4x bolster cushions as standard
- Luxurious 'Cashmere' deep worktops with 'Salinas Ash' edge, with 'Cashmere' bathroom unit tops
- Removable luxury deep-pile 'Mouse Grey' loose fit carpet

Wash

- Heated towel rail in all bathrooms with additional heating convector
- Fully lined domestic style shower cubicles with LED lighting
- Ecocamel Orbit water-saving Halo shower head with built-in Aircore Technology
- Boutique' washbowl basin with click-clack plug, swanneck mixer tap and separate soap dish
- Back-lit bathroom vanity mirror
- Thetford toilet with auto-fill water system and electric flush
- 400x400 MPK VisionStar M Pro rooflight in bathroom with flyscreen and blind

and much more...

➤ See online for full specification



Camino 550 Single Axle | 4 berth



Camino 554
Single Axle | 4 berth



Camino 660 Twin Axle | 4 berth



Camino 644
Twin Axle | 4 berth

► For prices, options and technical specifications go to www.elddis.co.uk





For the latest news, reviews and competitions visit the hub at www.elddis.co.uk



















































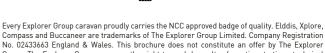












Compass and Buccaneer are trademarks of The Explorer Group Limited. Company Registration No. 02433663 England & Wales. This brochure does not constitute an offer by The Explorer Group. The Explorer Group reserves the right to, and does alter from time to time, technical specifications, prices and model ranges as materials, model improvements and conditions require, and can accept no responsibility for discrepancies between these and subsequent models shown. This brochure is for quidance purposes only. Please be sure to check our full current and technical specifications with your retailer before placing your order. Please note that Approved Retailers are not the agents of The Explorer Group. Accordingly they have no authority to bind The Explorer Group or to make any representation or undertaking whatsoever on behalf of The Explorer Group. Props shown in this brochure are for photographic purposes only and are not included in the specification. Bed covers and additional scatter cushions shown are for demonstration purposes only, similar co-ordinating sets are available to purchase from your Explorer Group retailer. The Explorer Group products are covered against water ingress damage for 10 years from the original date of purchase of a new product. This applies to water ingress through any permanently sealed seam joints. If you purchase this vehicle as a used vehicle it may be possible to transfer the unexpired term of the warranty cover (up to a maximum of six years commencing at the original date of purchase from new). Full Terms and Conditions, including service intervals and exclusions can be found on the Elddis website www.elddis.co.uk or by telephoning The Explorer Group Customer Care Team.

For all the latest news, views, videos, reviews and holiday inspiration











visit the **hub** at **elddis.co.uk**

STRONG LIGHT&DF



TECHNOLOGY PARTNERS



The most advanced technology used in touring caravan engineering.

The first and only fully-bonded construction system for touring caravans. SoLiD Construction uses a chemical bonding process which is used in Formula 1, aircraft and marine construction.

THE ADVANTAGES OF SOLD





STRONG – SoLiD Construction means our caravans offer industry leading integrity and rigidity.



LIGHT - Fully bonded construction enables lighter vehicles which improves fuel consumption.



DRY - Waterproof joints and 95% fewer exterior screws create an impenetrable water barrier.



